

TECHNICAL DATASHEET **420W PoE OPEN FRAME** FSP420-2F47-A54H



FSP420-2F47-A54H

FEATURES

- Class-I design
- · Low inrush current
- Isolated between +12V & +54V outputs
- Isolated between PE and RETURN
- · High altitude 5000 meters operation

SAFETY STANDARD APPROVAL



GENERAL SPECIFICATIONS

DESCRIPTION

This Class-I AC-DC switching power supplies in a package of 4 x 7.5 inches is an isolated dual outputs 54V & 12V PSU. This PSU is capable of delivering 420 watts continuous power under 14 CFM condition and suitable for PoE switch & networking application.

INPUT SPECIFICATIONS

Input voltage:	90-264 VAC (Rated 100~240Vac)	Power Factor:	0.98 min at 100% load and 115VAC
Input frequency:	47-63 Hz (Rated 50/60 Hz)		0.9 min. at 100% load and 230VAC
Input current:	5.0 A maxi. (rms) for 115 VAC	Efficiency:	See rating chart
	2.8 A maxi. (rms) for 230 VAC	Hold-up time:	12 ms minimum at 115 VAC
Earth leakage current:	2.5 mA max. @ 264 VAC, 63 Hz	Power on time	2 Sec maximum
Touch current:	250 uA max. @ 264 VAC, 63 Hz	Line regulation:	±0.5% maximum at full load
		Inrush current:	75A maxi. @ 230 VAC, at 25°C cold start
OUTPUT SPECIFICATIO	DNS	Withstand voltage:	3000 VAC from input to output,
Output voltage/current:	See rating chart.	0	1500 VAC from input to ground,
Total output power:	See rating chart.		500 VAC from output to ground
Ripple and noise:	See rating chart.	MTBF:	300,000 hours minimum at full load at 25°C ambient,
Protection:	-		calculated per BELLCORE SR-332
Over voltage	Set at 110~135% of nominal output	EMC Performance	
-	voltage and Latch off.	EN55032:	Class A conducted, class A radiated
Short circuit & Overcurrent	Output protected to short circuit condition	FCC:	Class A conducted, class A radiated
	and 130% maximum for over current and	VCCI:	Class A conducted, class A radiated
	auto recovery	EN61000-3-2:	Harmonic distortion, class D
Over temperature	Detected by thermistor and auto recovery	EN61000-3-3:	Line flicker
Temperature coefficient:	All outputs ±0.04% /°C maximum	EN61000-4-2:	ESD, ±8 KV air and ±4 KV contact
Transient response:	Maximum excursion of 5% or better on all	EN61000-4-3:	Radiated immunity, 3 V/m
	models, recovering to 1% of final value	EN61000-4-4:	Fast transient/burst, ±2 KV
	within 500 us after a 25% step load change	EN61000-4-5:	Surge, ±3 KV diff, ±6 KV com
		EN61000-4-6:	Conducted immunity, 3 Vrms
ENVIRONMENTAL SPE	CIFICATIONS	EN61000-4-8:	Magnetic field immunity, 3 A/m
Operating temperature:	-20°C to +70°C	EN61000-4-11:	Voltage dip immunity,
Storage temperature:	-40℃ to +85℃		30% reduction for 500 ms, criteria A

Operating temperature: Storage temperature: Relative humidity: Derating:

-40°C to +85°C 5% to 95% non-condensing Derate from 100% at +50°C linearly to 50% at +70°C, applicable to convection and forced-air cooling conditions

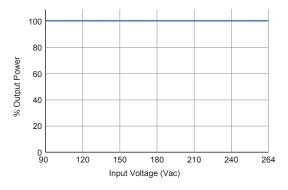
>95% reduction for 10 ms, criteria A

>95% reduction for 5000 mS, criteria B

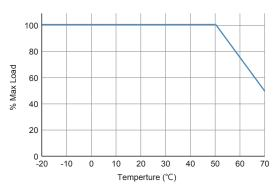


TECHNICAL DATASHEET **420W POE OPEN FRAME** FSP420-2F47-A54H

INPUT VOLTAGE DERATING CURVE



OUTPUT POWER DERATING CURVE



OUTPUT VOLTAGE/CURRENT RATING CHART

Model	Output Voltage	Min. Load	Max. Load (14 CFM)	Output Power	Ripple & Noise ⁽²⁾	Load Regulation	Efficiency 115/230 Vac
FSP420-2F47-A54H	54 V	0 A	6.85 A	420W	540 mV	±5%	- 88% / 90 %
	12 V	0.3 A	4.2 A		120 mV	±5%	

NOTES:

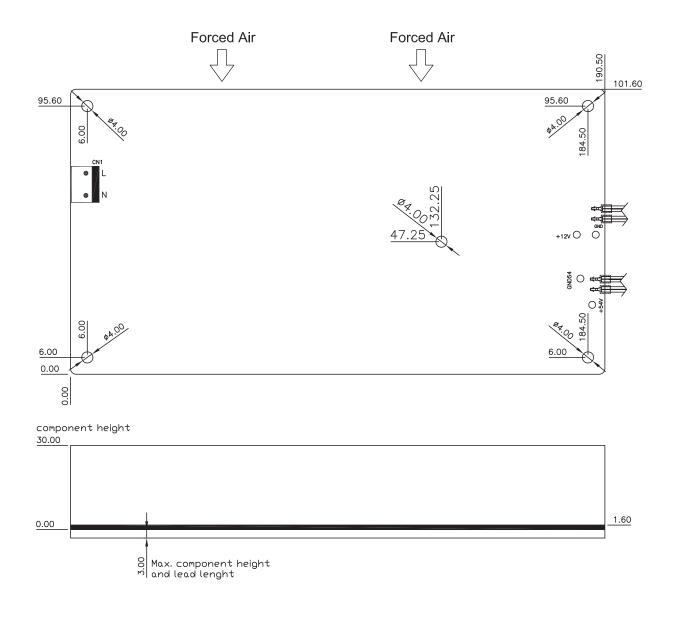
1. Forced air 14 CFM is provided by user.

Ripple and noise is maximum peak to peak voltage value measured at output within 20 MHz bandwidth, at rated line voltage and output load ranges, and with a 10 µF tantalum capacitor in parallel with a 0.1 µF ceramic capacitor across the output.



TECHNICAL DATASHEET **420W POE OPEN FRAME** FSP420-2F47-A54H

MECHANICAL SPECIFICATIONS



INPUT CONNECTOR (CN1): JWT A3963WV2-3P-D or EQU

Pin 1	Neutral
Pin 2	NC
Pin 3	Line

OUTPUT CONNECTOR: JWT C4201WV0-2*5P-CP or EQU

Pin 1, 2	54V RETURN
Pin 3, 8	N.C.
Pin 4, 5	+12V
Pin 6, 7	+54V
Pin 9,10	12V RETURN

NOTES:

3

1. DIMENSION (L*W*H): 190.5 * 101.6 * 35 mm / 7.5" * 4" * 1.38"

2. WEIGHT: 490 grams (1.08 lbs.) approx.